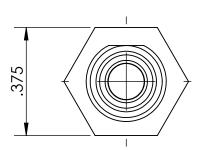
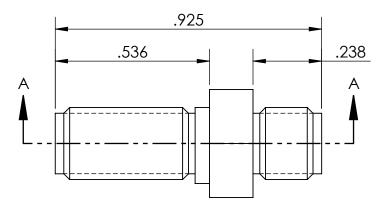
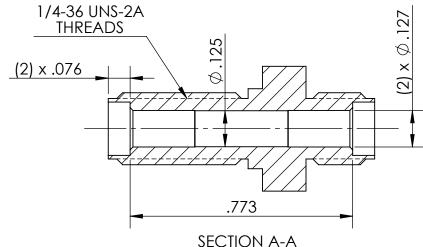


MOUNTING HOLE







NOTES:

- MOUNTING PANEL THICKNESS SHOULD BE BETWEEN 0.06 AND 0.2 IN
- ALL DIMENSIONS ARE FOR REFERENCE ONLY
- COMES WITH (1) NUT & (1) WASHER

CONFIDENTIALITY NOTICE:

THIS INFORMATION IS OWNED BY FIBERFIN, INC., AND CONTAINS MATERIALS CONCERNING FIBERFIN, INC., INTELLECTUAL PROPERTY RIGHTS, BUSINESS PLANS, CUSTOMERS, AND PRODUCTS THAT ARE CONFIDENTIAL AND OF SUBSTANTIAL VALUE TO FIBERFIN, INC. YOU ARE HEREBY NOTIFIED THAT ANY DISSEMINATION, DISTRIBUTION, OR COPYING OF THIS CONFIDENTIAL INFORMATION WITHOUT PRIOR WRITTEN PERMISSION FROM FIBERFIN, INC. IS STRICTLY PROHIBITED. IN RECEIVING THIS INFORMATION, YOU AGREE THAT YOU SHALL NOT DISCLOSE ANY SUCH CONFIDENTIAL INFORMATION TO ANY THIRD PARTY AND SHALL TAKE EVERY REASONABLE PRECAUTION TO PROTECT SUCH CONFIDENTIAL INFORMATION FROM SUCH DISCLOSURE. IN THE EVENT YOU ARE ASKED TO RETURN THE CONFIDENTIAL INFORMATION TO FIBERFIN, INC., THERE SHALL BE NO USE OR DISCLOSURE BY YOU OF ANY CONFIDENTIAL INFORMATION.

UNLESS OTHERWISE SPECIFIED:		NAME	DATE	Fil	oerF	-in		
DIMENSIONS ARE IN INCHES	DRAWN	BJS	6/24/2019	9925 State Route 47 Unit A Yorkville, IL 60560 U.S.A.				
	CHECKED							
	ENG APPR.							
	MFG APPR.			TITLE				
DIMENSIONS BASED UPON ANSI Y 14.5M-1994	Q.A.			SMA-905 Coupler				
	COMMENTS:							
MATERIAL				SIZE	PART	۷O.	REV	
FINISH	-			Α	FF-SM	ABLKH-A		
DO NOT SCALE DRAWING	_			SCALE: 4:1 WEIGHT:		SHEET 1 OF 1		

ALL RIGHTS RESERVED BY FIBERFIN, INC.